

Project	
Date	
Prepared By	
Model #	HBL13550WH1

### Specifications

#### **ELECTRICAL**

Watts: 135

Voltage: 120-277VAC Power Factor: >0.9

**THD:** ≤10%

Operating Temp. Range: -20°C (-4°F) to 50°C (122°F)

#### **LIGHT**

Initial Lumens: 20250 Lumens per Watt: 150 Color Temperature: 5000K

**CRI:** 82

Dimming: 0-10V Dimmable: Yes

#### **AGENCY APPROVALS**

UL: Yes RoHS: Yes

**DLC® Premium: Yes** 

#### PRODUCT DETAILS

Housing: Steel

Lens: PMMA optical glare-

control lens

Warranty: 5 years

**Fixture** 

Rated Life: 50,000 hours Lumen Maintenance: L70 at 100,000 hrs

Weight: 7.94 LBS Dimensions:

16.62"L x 10.25" W x 2.0"D

## **Earth**Tronics.

Norton Shores, Michigan 49441 T: 231.332.1188 | F: 231.726.5029 TOLL FREE: 866.632.7840 www.earthtronics.com

### HBL-1 High Bay Premium Series

20250 Lumens, 135 Watt, 5000K, 120-277V



ORDER CODE: 11687

MODEL NUMBER: HBL13550WH1

LENGTH: 1.3 ft

DLC PRODUCT ID: S-RW8VMX

**REBATE AVAILABILITY\*** 

















#### PRODUCT DESCRIPTION

EarthTronics LED High Bay offers a small, lightweight design that delivers excellent energy savings without sacrificing performance. This 135-watt LED High Bay has a 1.3ft design and provides 20250 lumens. It features a durable steel housing and the 5000K color temperature with a high 80+ CRI providing excellent visual acuity for accuracy when working in manufacturing and warehousing applications. Various mounting options are available.

#### PRODUCT FEATURES

- + Lightweight, compact design
- + 120-277VAC 50-60Hz
- + Operating at 150 lumens per watt
- + 6kV ANSI surge protection standard
- + Integral LED lens is constructed from PMMA and provides even illumination across the face of the high bay
- + Durable steel housing
- + Up to 50°C true ambient temperature
- + 6ft 18/3 SJT cord sold separately (see available options)

- + DI C® Premium
- + Driver standard with 0-10V dimming (prewired)
- + Suitable for damp locations
- + Dimmable
- + 100,000 hours rated life L70
- + Hanging hardware included V-Hooks & chain
- + Emergency back-up driver available
- + Compatible with EarthConnect® Network Lighting Controls

#### **APPLICATIONS**

+ Warehouse

+ Manufacturing Facility

+ Cafeteria

- + Auditorium
- + Gymnasium

Please consult installation instructions for proper application and use of this fixture.

\*Rebate availability access it here: www.earthtronics.com/rebate-finder



# LED High Bay Fixture

20250 Lumens, 135 Watt, 5000K, 120-277V

#### PACKAGE DETAILS

Individual Carton Qty: 1

Dimensions:

17.28" L  $\times$  10.5" W  $\times$  2.00" H

Weight: 7.94 LBS UPC: 840791116876

Master Carton Oty: 4

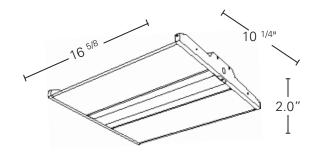
Dimensions:

17.5" L x 11.0" W x 9.0" H

Weight: 32 LBS

UPC: 84079111687600

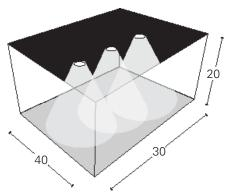
#### PRODUCT DIMENSIONS



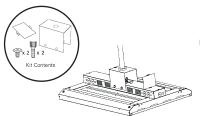
Average Illuminance: 30 fc Number of Luminaires: 3

Workplane Height: 2.5 ft

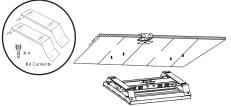
#### LIGHTING LAYOUT



#### **OPTIONAL ACCESSORIES**



Pendant Hanger Order Code: 11711



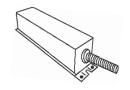
Surface Mount Order Code: 11710



Wire Guard Order Code: 11712



12VDC PIR Motion Sensor Order Code: 11709 Remote Order Code: 11810



External Emergency Back up Kit (30W) Order Code: 11617

#### 6ft 18/3 SJT cord available (sold separately)

Order Code: 11836 6ft 18/3 SJTOOW 300V Cord - White (cord only)

Order Code: 11837 6ft Cord (18/3 SJT White) with 5-15P 120V 15AMP Plug

Straight Blade Plug - Black

Order Code: 11838 6ft Cord (18/3 SJT White) with NEMA L7-15P 277V 15AMP

Twist Lock Plug - Black

Easily access our DLC qualified products with rebates in your area.

ACCESS IT HERE: Rebate Finder - Linear LED Highbay

www.earthtronics.com/rebate-finder/catalog/





